Casa Grande Elementary School District

WWW.CGESD.ORG

Enrollment Fact Sheet

(520) 836-2111



Our Vision

"A Community of Learners, Leaders, and Innovators"

Our Mission

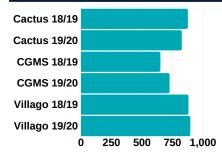
"Success for Everyone, the Responsibility is Yours and Mine"

40 Day Headcount Enrollment 11.0% 8,000 7,500 10.0% 7.000 9.0% 8.0% 6,500 7.0% 6,000 5,500 6.0% Percent Change 5,000 5.0% 4,500 4.0% 4,000 3.0% 3,500 2.0% 3,000 1.0% 0.0% 2,500 -1.0% 2,000 1,500 -2.0% 1,000 -3.0% 500 -4.0% -5.0%

Enrollment Details

- Enrollment (ADM) is the most critical factor in determining the district budget
- ADM decline of 569 or 8.3% over the past seven years
- CGESD student capture rate in 2000 was 97%, compared to 76% as of 2017-2018
- Opportunity exists for marketing to improve capture rate to attract new and retain current students
- Potential new commerce in area should increase student age population which could generate increased enrollment

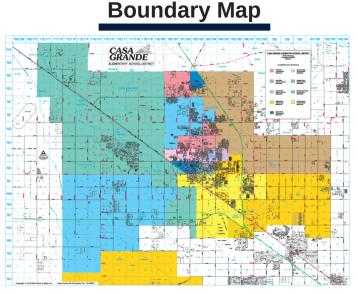
Enrollment by Middle School

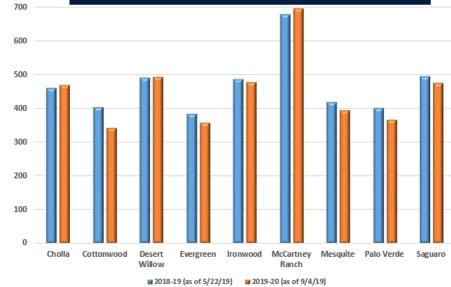


Sources: Arizona Department of Education; Casa Grande Elementary School District.

* Enrollment as of September 5, 2019.

Enrollment by Elementary School





Should you have any comments, ideas, or suggestions regarding the CGESD budget or enrollment, please contact Mike Cruz at (520) 876-3239





